

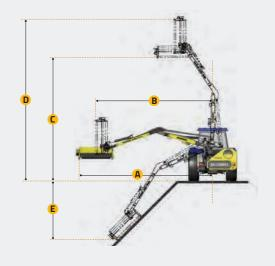
POWER ARM

70 SERIES

PA5570 - 5.5m (18' 1") reach **PA6070** - 6.0m (19' 8") reach **PA6570** - 6.5m (21' 4") reach

Advanced Controls	DAFFTO	DACOTO	Da
	PA5570	PA6070	PA
Cable Control	_	_	
Motion Mini	_	_	
Motion			
Evolution			
Revolution Including Easy Drive System (EDS)			
Two-way Rotor Engagement - Cable Control (CRC)	_	_	
Two-way Rotor Engagement - Electric Control (ERC)*	_		
Mounting			
Front 3-Point Mounting Including Stabiliser	_	_	
Front DIN Plate Mounting	_	_	
Rear 3-Point Mounting Including Stabiliser			
Rear 3-Point to 4-Point Hitch Stabiliser Kit			
Rear 3-Point to 5-Point Axle Mounting Kit**			
Rear 5-Point Rigid Frame, Axle Mounting Kit**	_	_	
Armsets			
Straight Armset			
Midcut Armset	_	_	
Telescopic Armset	_	_	
Variable Forward Reach Armset (VFR)			
Telescopic-Variable Forward Reach Armset (T-VFR)			
Parallel Arm Geometry	_	_	
Hydraulics	_	-	
•	701	761	
Horsepower	70hp	70hp	
System Type	Gear	Gear	
Pump Type	Cast	Cast	
Total Flow Rate I/min	160.0	160.0	
Arm Circuit Flow Rate I/min	32.0	32.0	
Attachment Circuit Flow Rate I/min	128.0	128.0	
Oil Tank Capacity	180ltrs	180ltrs	1
Oil Cooler			
Totally Independent Hydraulic System			
Hydraulic Upgrades			
Angle Float Kit			
Lift Float Kit			
Advanced Float Kit (only on EVOLUTION controls)			
EDS (only on REVOLUTION controls)			
PowerBoost (75 I/min Arm Circuit Flow Rate)	_	_	
Additional Hydraulic Services			
Safety Equipment			
External Debris Blower	_	_	
Integrated Debris Blower			
Road Lighting Kit			
Warning Arrow Kit	_	_	
Window Guards			
	-	_	
Cab Protection Kit	_		
Safety Breakaway	-	-	
Power Slew			
Cushioned Top Link	_		
Tractor Requirements			
Minimum Tractor Weight	4,000kg	4,000kg	4,
Minimum Tractor Horsepower	100hp	100hp	1
Specification			
Machine Weight #	1102kg	1180kg	1
Left and Right-Hand Build Options			



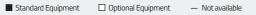


REACH DIMENSIONS

	PA5570	PA6070	PA6570
Α	5.5m / 18′ 1″	6.0m / 19' 8"	6.5m / 21' 4"
В	4.9m / 16′ 1″	5.4m / 17′ 9″	5.9m / 19' 4"
С	5.3m / 17′ 5″	5.7m / 18′ 8″	6.0m / 19' 8"
D	6.7m / 22′ 0″	7.1m / 23′ 4″	7.5m / 24′ 7″
E	2.4m / 7' 10"	2.8m / 9' 2"	3.2m / 10′ 8″

POWER ARM FLAILHEADS

	PA5570	PA6070	PA6570
1.00m Supercut Flailhead - DD	_	_	_
1.20m Supercut Flailhead - DD	_	_	_
1.20m Multicut Flailhead - DD			
1.20m Multicut Flailhead - BD			
1.20m Tuffcut Flailhead - DD	_	_	_
1.20m Twincut Flailhead - DD			
1.20m Omega Flailhead - DD			
1.20m Omega Flailhead - BD			
1.50m Multicut Flailhead - DD			
1.50m Multicut Flailhead - BD			
1.50m Twincut Flailhead - DD	_	_	_
1.50m Omega Flailhead - DD			
1.50m Omega Flailhead - BD			
1.60m Multicut Flailhead - DD			
1.60m Multicut Flailhead - BD			
1.60m Tuffcut Flailhead - DD	_	_	_
1.60m Omega Flailhead - DD			
1.60m Omega Flailhead- BD			
2.00m Multicut Flailhead - DD	_	_	_
2.00m Multicut Flailhead - BD	_	_	_
Flailhead options			
Flailhead Skid Kit			
Cushioned Grass Mowing Roller			
Hydraulic Roller			
Hydraulic Front Hood	_	_	_





Specifically designed for large-scale farmers, contractors, and local government, 70-series machines come with a host of features to enhance performance, efficiency and safety - as well as state-of-the-art controls, flailheads and cutting attachments.

Created from super-strength Domex steel and boasting an advanced feature set with hundreds of different build and customisation options, the series is the perfect choice for professional verge-mowers and hedge-cutters. Its versatility enables operators to customise a machine precisely to their needs.

- 4 Reach options from 5.5m to 7.0m
- 3 Advanced control options
- 3 Mounting options
- 3 Armset options
- 4 Floatation services
- 27 Attachment options





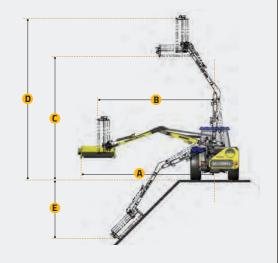
POWER ARM

70 SERIES

PA6570T - 6.5m (21' 4") reach **PA7070T** - 7.0m (23' 0") reach

Advanced Controls	PA6570T	PA7070
Cable Control	-	_
Motion Mini	_	_
Motion		
Evolution		
Revolution Including Easy Drive System (EDS)		
Two-way Rotor Engagement - Cable Control (CRC)	_	_
Two-way Rotor Engagement - Electric Control (ERC)*		
Mounting	_	
Front 3-Point Mounting Including Stabiliser	_	_
Front DIN Plate Mounting		
Rear 3-Point Mounting Including Stabiliser	_	
Rear 3-Point Mounting Including Stabiliser Rear 3-Point to 4-Point Hitch Stabiliser Kit	-	_
Rear 3-Point to 5-Point Ariter Stabiliser Kit**	_	_
•	Ц	ш
Rear 5-Point Rigid Frame, Axle Mounting Kit**	_	_
Armsets		
Straight Armset	_	_
Midcut Armset		
Telescopic Armset		
Variable Forward Reach Armset (VFR)	-	_
Telescopic-Variable Forward Reach Armset (T-VFR)	_	_
Parallel Arm Geometry		_
Hydraulics		
Horsepower	70hp	70hp
System Type	Gear	Gear
Pump Type	Cast	Cast
Total Flow Rate I/min	160.0	160.0
Arm Circuit Flow Rate I/min	32.0	32.0
Attachment Circuit Flow Rate I/min	128.0	128.0
Oil Tank Capacity	180ltrs	180ltrs
Oil Cooler		
Totally Independent Hydraulic System		
Hydraulic Upgrades		
Angle Float Kit		_
Lift Float Kit		
Advanced Float Kit (only on EVOLUTION controls)		
EDS (only on REVOLUTION controls)		
PowerBoost (75 I/min Arm Circuit Flow Rate)	_	
Additional Hydraulic Services		
Safety Equipment		
External Debris Blower	_	_
Integrated Debris Blower		
Road Lighting Kit		
Warning Arrow Kit		
Window Guards		
Cab Protection Kit		
Safety Breakaway		
Power Slew		
Cushioned Top Link		
Tractor Requirements		
Minimum Tractor Weight	4,500kg	5,000kg
Minimum Tractor Horsepower	100hp	100hp
Specification		
Machine Weight#	1214kg	1272kg
Left and Right-Hand Build Options	12 14kg	12728





REACH DIMENSIONS

	PA6570T	PA7070T
А	6.5m / 21' 4"	7.0m / 23′ 0″
В	5.9m / 19' 4"	6.4m / 21′ 0″
С	5.7m / 18' 8"	6.1m / 18' 8"
D	7.1m / 23′ 4″	7.1m / 23′ 4″
E	3.2m / 10′ 8″	3.5m / 11′ 6″

POWER ARM FLAILHEADS

	PA6570T	PA7070T
1.00m Supercut Flailhead - DD	_	_
1.20m Supercut Flailhead - DD	_	_
1.20m Multicut Flailhead - DD		
1.20m Multicut Flailhead - BD		
1.20m Tuffcut Flailhead - DD	_	_
1.20m Twincut Flailhead - DD	_	_
1.20m Omega Flailhead - DD		
1.20m Omega Flailhead - BD		
1.50m Multicut Flailhead - DD		
1.50m Multicut Flailhead - BD		
1.50m Twincut Flailhead - DD	_	_
1.50m Omega Flailhead - DD		
1.50m Omega Flailhead - BD		
1.60m Multicut Flailhead - DD	_	_
1.60m Multicut Flailhead - BD	_	_
1.60m Tuffcut Flailhead - DD	_	_
1.60m Omega Flailhead - DD	_	_
1.60m Omega Flailhead- BD	_	_
2.00m Multicut Flailhead - DD	_	_
2.00m Multicut Flailhead - BD	_	_
Flailhead options		
Flailhead Skid Kit		
Cushioned Grass Mowing Roller		
Hydraulic Roller		
Hydraulic Front Hood	_	_



Specifically designed for large-scale farmers, contractors, and local government, 70-series machines come with a host of features to enhance performance, efficiency and safety - as well as state-of-the-art controls, flailheads and cutting attachments.

Created from super-strength Domex steel and boasting an advanced feature set with hundreds of different build and customisation options, the series is the perfect choice for professional verge-mowers and hedge-cutters. Its versatility enables operators to customise a machine precisely to their needs.

- 4 Reach options from 5.5m to 7.0m
- 3 Advanced control options
- 3 Mounting options
- 3 Armset options
- 4 Floatation services
- 27 Attachment options

